Environmental Product Declaration

In accordance with ISO 14025:2006 and EN 15804:2012+A2:2019/AC:2021 for:

Burmatex

tiltnturn carpet tiles

100% solution dyed nylon yarn BioBase™ recycled backing Made in the UK

Programme:	The International EPD [®] System, <u>www.environdec.com</u>
Programme operator:	EPD International AB
EPD registration number:	S-P-08170
Publication date:	2023-03-31
Valid until:	2028-04-01
	An EPD should provide current information and may be updated if conditions change. The

An EPD should provide current information and may be updated if conditions change. The stated validity is therefore subject to the continued registration and publication at www.environdec.com







Burmatex

MANUFACTURERS OF CREATIVE FLOORING

tiltnturn carpet tiles

General information

Programme information

Programme:	The International EPD [®] System
	EPD International AB
A data a a	Box 210 60
Address:	SE-100 31 Stockholm
	Sweden
Website:	www.environdec.com
E-mail:	info@environdec.com

Accountabilities for PCR, LCA and independent, third-party verification

Product Category Rules (PCR)

CEN standard EN 15804 serves as the Core Product Category Rules (PCR)

Product Category Rules (PCR): PCR 2019:14-c-PCR-004 Resilient, textile and laminate floor coverings (EN 16810) (2019-12-20)

UN CPC code(s): 272 Carpets and other textile floor coverings

PCR review was conducted by: The Technical Committee of the International EPD® System. See https://www.environdec.com/about-us/the-international-epd-system-about-the-system for a list of members. The review panel may be contacted via the Secretariat www.environdec.com/contact.

Life Cycle Assessment (LCA)

LCA accountability: Renuables Ltd [www.renuables.co.uk]

Third-party verification

Independent third-party verification of the declaration and data, according to ISO 14025:2006, via:

EPD verification by individual verifier, Dr. Hudai Kara, Metsims Sustainability Consulting [www.metsims.com]

Approved by: The International EPD[®] System

Procedure for follow-up of data during EPD validity involves third party verifier:

The EPD owner has the sole ownership, liability, and responsibility for the EPD.

EPDs within the same product category but registered in different EPD programmes, or not compliant with EN 15804, may not be comparable. For two EPDs to be comparable, they must be based on the same PCR (including the same version number) or be based on fully-aligned PCRs or versions of PCRs; cover products with identical functions, technical performances and use (e.g. identical declared/functional units); have equivalent system boundaries and descriptions of data; apply equivalent data quality requirements, methods of data collection, and allocation methods; apply identical cut-off rules and impact assessment methods (including the same version of characterisation factors); have equivalent content declarations; and be valid at the time of comparison. For further information about comparability, see EN 15804 and ISO 14025.



Burmatex[®]



tiltnturn carpet tiles

Company information

Owner of the EPD: Burmatex Limited

Contact: info@burmatex.co.uk

Description of the organisation: burmatex® is one of the UK's leading designers and manufacturers of contract carpet tiles and planks.

<u>Name and location of production site(s)</u>: Victoria Mills, The Green, Ossett, WF5 0AN, UK. All burmatex® carpet/carpet tile/carpet plank ranges are made at its single UK manufacturing site in Ossett.

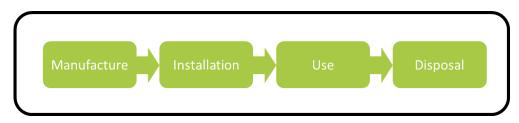
Product information

<u>Product name:</u> tiltnturn
<u>Product identification:</u> Multi Level Loop
<u>Product description:</u> 50cm x 50cm tiles on a BioBase[™] backing, using 100% solution dyed nylon yarn.
<u>UN CPC code:</u> 272 Carpets and other textile floor coverings.
<u>Geographical scope:</u> Global

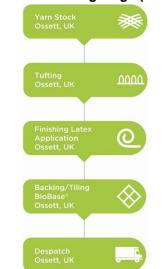
LCA information

Functional unit / declared unit: One square metre of floor covering Reference service life: 15 years Time representativeness: 2021 Database(s) and LCA software used: Ecoinvent 3.9 with Simapro 9.4. Description of system boundaries: Cradle to grave, plus module D (A + B + C + D).

System diagram:



Detail of the manufacturing stage (modules A1-A3)







More information:

This assessment covers the life cycle stages for production, installation, maintenance and disposal.

EPD is based upon an underlying LCA of the Ossett manufacturing facility, with operational data obtained for the period 1st January 2020 to 31st December 2020. All relevant inputs and outputs have been considered in the LCA. The neglected input flows do not exceed 1% (mass or energy) of the total individually, or 5% in total. An electricity grid mix based upon the Haven Power annual fuel mix disclosure statement for 2020 was used (year-to-year variation in primary energy mix is less than 1%). For characterization factors see: CML baseline for the GWP, AP, ADP-elements, ADP-fossil resources, ReCiPe for POCP and EP, CED for Primary energy resources renewable/non-renewable used as energy carrier, AWARE for water scarcity potential. Lower heating value was used for all calculations involving primary energy resources including PERM, PENRM and recovered energy from wastes and end of life (see https://www.environdec.com/resources/indicators for more information). Lower heating value was used for primary energy resources renewable/non-renewable used as an end of life (see https://www.environdec.com/resources/indicators for more information). Lower heating value was used for primary energy resources renewable/non-renewable used as raw materials. This data was obtained from the Phyllis 2 database.

Modules A1-A5: Energy Supply and production of the basic material, processing of secondary material, auxiliary material, transport of the material to the manufacturing site, emissions, waste water treatment, packaging material and waste processing up to the landfill disposal of residual waste. Transport to installation site assume average of 150 km, using 80% load factor, pallet network. Installation Assume 3% wastage, with waste going to landfill. Cardboard packaging to recycling and polyethylene wrapping to landfill. Use of tackifier – solvent-free acrylic polymer emulsion usage of 90 ml per m², assuming 30% solids.

Modules B1-B7: Vacuum cleaning – assume 250 days per year = 0.377 kWh/m²/y. Deep cleaning every six months, requiring 0.12 kg non-ionic surfactant cleaning agent and 0.005 m³ of water per m² per year. No repair, replacement, or refurbishment assumed during 15-year reference service life. Modules B1, B3, B4, B5, B6, B7 are not relevant during the service life of the carpet and are therefore not included although they are declared.

Modules C1-C4: Manual removal assumed. Disposal to landfill with transport distance of 50 km. Landfill disposal is considered worst case. Other end of life scenarios are possible, such as incineration with energy recovery, or use as a fuel source for cement production. It is assumed that 10% by weight of the material is sent to landfill with the remainder leaving the system boundary.

Module D: It is assumed that 90% of the carpet material is recovered at end of life and incinerated with energy recovery of the calorific content, substituting for the burning of fossil methane in a small heating plant.

Where modules have zero entries, they are not reported in the tables in order to make the information more legible. This scenario is currently in use and is representative for one of the most likely scenario alternatives.





MANUFACTURERS OF CREATIVE FLOORING

tiltnturn carpet tiles

Modules declared, geographical scope, share of specific data (in GWP-GHG results) and data variation (in GWP-GHG results)

	-	roduct stage stage stage			ruction cess			U	se sta	stage				End of life stage			Resource recovery stage
	Raw material supply	Transport	Manufacturing	Transport	Construction installation	Use	Maintenance	Repair	Replacement	Refurbishment	Operational energy use	Operational water use	De-construction demolition	Transport	Waste processing	Disposal	Reuse-Recovery-Recycling- potential
Module	A1	A2	A3	A4	A5	B1	B2	B 3	B4	B5	B 6	B7	C1	C2	C3	C4	D
Modules declared	х	х	х	х	х	х	х	х	х	х	х	х	Х	х	х	х	х
Geography	GLO	GLO	GLO	GLO	GLO	GLO	GLO	GLO	GLO	GLO	GLO	GLO	GLO	GLO	GLO	GLO	GLO
Specific data used			>90%			-	-	-	-	-	-	-	-	-	-	-	-
Variation – products			N/A			-	-	-	-	-	-	-	-	-	-	-	N/A
Variation – sites		Ş	Single sit	ie		-	-	-	-	-	-	-	-	-	-	-	-

Content information

Product components	Weight, kg	Post-consumer material, weight-%	Biogenic material, weight-% and kg C/kg		
Nylon yarn	0.77	100	0		
Latex	0.45	0	0		
Glass fibre	0.03	0	0		
Polypropylene	0.05	0	0		
PET	0.12	0	0		
Limestone	2.17	0	0		
Bitumen	0.61	0	0		
TOTAL	4.20	18	0		
Packaging materials	Weight, kg	Weight-% (versus the product)	Weight biogenic carbon, kg C		
Polyethylene	0.004	0.1	0		
Cardboard	0.120	3.0	0.005		
TOTAL	0.124	3.1	0.005		

Dangerous substances from the candidate list of SVHC for Authorisation	EC No.	CAS No.	Weight-% per functional or declared unit
N/A	N/A	N/A	N/A



Burmatex

MANUFACTURERS OF CREATIVE FLOORING

tiltnturn carpet tiles

Environmental Information

This EPD contains information about environmental impact, use of resources and waste production in the form of quantitative indicators. The following abbreviations and have been used in the tables which quantify environmental performance:

Indicator	Abbreviation
Global warming potential (Fossil, biogenic, land use and transformation (LUT))	GWP
Depletion potential of the stratospheric ozone layer	ODP
Acidification potential	AP
Eutrophication potential	EP
Formation potential of tropospheric ozone	POCP
Abiotic depletion potential – Elements	ADPE
Abiotic depletion potential – Fossil resources	ADPF
Water scarcity potential	WSP
Primary energy resources – Renewable (use as energy carrier)	PERE
Primary energy resources – Renewable (use raw materials)	PERM
Primary energy resources – Renewable (total)	PERT
Primary energy resources – Non-renewable (use as energy carrier)	PENRE
Primary energy resources – Non-renewable (use raw materials)	PENRM
Primary energy resources – Non-renewable (total)	PENRT
Secondary material	SM
Renewable secondary fuels	RSF
Non-renewable secondary fuels	NRSF
Net use of fresh water	NUFW
Hazardous waste disposed	HWD
Non-hazardous waste disposed	NHWD
Radioactive waste disposed	RWD
Components for re-use	CRU
Material for recycling	MFR
Materials for energy recovery	MFER
Exported energy, electricity	EEE
Exported energy, thermal	EET
Particulate Matter emissions	PM
Ionizing radiation, human health	IRP
Eco-toxicity - freshwater	ETP-fw
Human toxicity, cancer effect	HTP-c
Human toxicity, non-cancer effects	HTP-nc
Land use related impacts/Soil quality	SQP
	<u> </u>

All environmental data is given for the functional unit which is 1 m² of floor covering with packaging.

Burmatex

MANUFACTURERS OF CREATIVE FLOORING

tiltnturn carpet tiles

Environmental Information for 1m² of flooring product

Potential environmental impact- mandatory indicators according to EN 15804

GWP-biogenic kg CO2 eq. 7.50E-03 1.04E-05 1.84E-04 1.49E-02 3.45E-06 1.57E-06 -6.57E-04 GWP-luluc kg CO2 eq. 3.49E-02 1.53E-05 1.75E-04 1.21E+00 5.10E-06 2.03E-06 -9.29E-04 GWP-total kg CO2 eq. 9.40E+00 5.28E-02 1.54E-01 9.39E+00 1.76E-02 3.63E-03 -3.25E+00 ODP kg CFC 11 eq. 5.82E-07 1.10E-08 1.51E-08 4.14E-07 3.65E-09 9.79E-10 -3.74E-07 AP mol H ⁺ eq. 4.31E-02 1.64E-04 9.00E-04 4.64E-02 5.47E-05 3.04E-05 6.48E-03 EP-freshwater kg P eq. 8.92E-03 2.68E-05 2.24E-04 1.37E-02 8.94E-06 5.13E-06 -9.34E-04							<u> </u>		
GWP-biogenic kg CO2 eq. 7.50E-03 1.04E-05 1.84E-04 1.49E-02 3.45E-06 1.57E-06 -6.57E-04 GWP-luluc kg CO2 eq. 3.49E-02 1.53E-05 1.75E-04 1.21E+00 5.10E-06 2.03E-06 -9.29E-04 GWP-total kg CO2 eq. 9.40E+00 5.28E-02 1.54E-01 9.39E+00 1.76E-02 3.63E-03 -3.25E+00 ODP kg CFC 11 eq. 5.82E-07 1.10E-08 1.51E-08 4.14E-07 3.65E-09 9.79E-10 -3.74E-07 AP mol H ⁺ eq. 4.31E-02 1.64E-04 9.00E-04 4.64E-02 5.47E-05 3.04E-05 6.48E-03 EP-freshwater kg P eq. 8.92E-03 2.68E-05 2.24E-04 1.37E-02 8.94E-06 5.13E-06 -9.34E-04	Indicator	Unit A	1-A3	A4	A5	B2	C2	C4	D
GWP-luluc kg CO2 eq. 3.49E-02 1.53E-05 1.75E-04 1.21E+00 5.10E-06 2.03E-06 -9.29E-04 GWP-total kg CO2 eq. 9.40E+00 5.28E-02 1.54E-01 9.39E+00 1.76E-02 3.63E-03 -3.25E+00 ODP kg CFC 11 eq. 5.82E-07 1.10E-08 1.51E-08 4.14E-07 3.65E-09 9.79E-10 -3.74E-07 AP mol H ⁺ eq. 4.31E-02 1.64E-04 9.00E-04 4.64E-02 5.47E-05 3.04E-05 -6.48E-03 EP-freshwater kg P eq. 8.92E-03 2.68E-05 2.24E-04 1.37E-02 8.94E-06 5.13E-06 -9.34E-04	GWP-fossil	kg CO ₂ eq. 9.36	6E+00 5.2	28E-02	1.53E-01	8.16E+00	1.76E-02	3.62E-03	-3.25E+00
GWP-total kg CO2 eq. 9.40E+00 5.28E-02 1.54E-01 9.39E+00 1.76E-02 3.63E-03 -3.25E+00 ODP kg CFC 11 eq. 5.82E-07 1.10E-08 1.51E-08 4.14E-07 3.65E-09 9.79E-10 -3.74E-07 AP mol H ⁺ eq. 4.31E-02 1.64E-04 9.00E-04 4.64E-02 5.47E-05 3.04E-05 -6.48E-03 EP-freshwater kg P eq. 8.92E-03 2.68E-05 2.24E-04 1.37E-02 8.94E-06 5.13E-06 -9.34E-04	GWP-biogenic	kg CO ₂ eq. 7.5	0E-03 1.0	04E-05	1.84E-04	1.49E-02	3.45E-06	1.57E-06	-6.57E-04
ODP kg CFC 11 eq. 5.82E-07 1.10E-08 1.51E-08 4.14E-07 3.65E-09 9.79E-10 -3.74E-07 AP mol H ⁺ eq. 4.31E-02 1.64E-04 9.00E-04 4.64E-02 5.47E-05 3.04E-05 -6.48E-03 EP-freshwater kg P eq. 8.92E-03 2.68E-05 2.24E-04 1.37E-02 8.94E-06 5.13E-06 -9.34E-04	GWP-luluc	kg CO ₂ eq. 3.4	9E-02 1.5	53E-05	1.75E-04	1.21E+00	5.10E-06	2.03E-06	-9.29E-04
ODP eq. 5.82E-07 1.10E-08 1.51E-08 4.14E-07 3.65E-09 9.79E-10 -3.74E-07 AP mol H ⁺ eq. 4.31E-02 1.64E-04 9.00E-04 4.64E-02 5.47E-05 3.04E-05 -6.48E-03 EP-freshwater kg P eq. 8.92E-03 2.68E-05 2.24E-04 1.37E-02 8.94E-06 5.13E-06 -9.34E-04	GWP-total	kg CO ₂ eq. 9.40	DE+00 5.2	28E-02	1.54E-01	9.39E+00	1.76E-02	3.63E-03	-3.25E+00
EP-freshwater kg P eq. 8.92E-03 2.68E-05 2.24E-04 1.37E-02 8.94E-06 5.13E-06 -9.34E-04	ODP		2E-07 1.1	10E-08	1.51E-08	4.14E-07	3.65E-09	9.79E-10	-3.74E-07
	AP	mol H ⁺ eq. 4.3	1E-02 1.6	64E-04	9.00E-04	4.64E-02	5.47E-05	3.04E-05	-6.48E-03
EP-marine kg N eg. 1.44E-02 3.44E-05 1.35E-04 1.38E-02 1.15E-05 1.01E-05 -6.92E-04	EP-freshwater	kg P eq. 8.9	2E-03 2.6	68E-05	2.24E-04	1.37E-02	8.94E-06	5.13E-06	-9.34E-04
	EP-marine	kg N eq. 1.4	4E-02 3.4	14E-05	1.35E-04	1.38E-02	1.15E-05	1.01E-05	-6.92E-04
EP-terrestrial mol N eq. 8.41E-02 3.75E-04 1.40E-03 8.19E-02 1.25E-04 1.10E-04 -7.13E-03	EP-terrestrial	mol N eq. 8.4	1E-02 3.7	75E-04	1.40E-03	8.19E-02	1.25E-04	1.10E-04	-7.13E-03
POCP kg NMVOC eq. 2.71E-02 1.55E-04 5.43E-04 2.90E-02 5.16E-05 3.19E-05 -3.89E-03	POCP		1E-02 1.5	55E-04	5.43E-04	2.90E-02	5.16E-05	3.19E-05	-3.89E-03
ADP- minerals&metals* kg Sb eq. 8.20E-06 9.77E-08 8.24E-07 2.19E-05 3.26E-08 5.72E-09 -1.16E-06		kg Sb eq. 8.2	0E-06 9.7	77E-08	8.24E-07	2.19E-05	3.26E-08	5.72E-09	-1.16E-06
ADP-fossil* MJ 1.59E+02 8.56E-01 3.11E+00 1.21E+02 2.85E-01 8.21E-02 -4.53E+01	ADP-fossil*	MJ 1.59	9E+02 8.5	56E-01	3.11E+00	1.21E+02	2.85E-01	8.21E-02	-4.53E+01
WDP* m ³ 9.01E+00 4.47E-03 1.18E-01 2.02E+00 1.49E-03 3.12E-03 -7.70E-02	WDP*	m ³ 9.0 ⁴	1E+00 4.4	47E-03	1.18E-01	2.02E+00	1.49E-03	3.12E-03	-7.70E-02

* Disclaimer: The results of this environmental impact indicator shall be used with care as the uncertainties of these results are high or as there is limited experience with the indicator.

Note: All modules, are declared, but where there are nil entries, they are not included in the EPD to make the data more legible.

Potential environmental impact – additional mandatory and voluntary indicators

Indicator	Unit	A1-A3	A4	A5	B2	C2	C4	D
РМ	Disease incidence	3.62E-07	4.70E-09	7.72E-09	3.20E-07	1.57E-09	5.35E-10	-2.63E-08
IRP	kBq U235 eq.	2.56E-01	5.56E-03	1.31E-02	1.75E+00	1.85E-03	4.07E-04	-6.25E-02
ETP-fw	CTUe	4.90E+00	5.38E-02	8.79E-02	1.63E+01	1.79E-02	4.87E-03	-6.80E-02
HTP-c	CTUh	1.24E-10	1.95E-12	8.60E-12	6.60E-10	6.50E-13	3.45E-13	-2.75E-10
HTP-nc	CTUh	2.02E-10	1.49E-11	1.42E-11	1.11E-09	4.97E-12	1.92E-12	-1.90E-11
SQP	dimensionless	3.79E+01	1.02E+00	7.02E-01	7.76E+01	3.41E-01	1.52E-01	-2.08E+00
GWP-GHG	kgCO ₂ e	3.62E-07	4.70E-09	7.72E-09	3.20E-07	1.57E-09	5.35E-10	-2.63E-08



Burmatex[®]

tiltnturn carpet tiles

Use of resources

Indicator	Unit	A1-A3	A4	A5	B2	C2	C4	D
PERE	MJ	9.52E+00	1.43E-02	1.36E-01	1.25E+01	4.78E-03	2.11E-03	-4.74E-01
PERM	MJ	1.89E+00	0.00E+00	0.00E+00	0.00E+00	0.00E+00	0.00E+00	-1.53E+03
PERT	MJ	1.14E+01	1.43E-02	1.36E-01	1.25E+01	4.78E-03	2.11E-03	-1.53E+03
PENRE	MJ	1.87E+02	9.43E-01	3.55E+00	1.56E+02	3.14E-01	8.89E-02	-5.12E+01
PENRM	MJ	5.49E+01	0.00E+00	0.00E+00	0.00E+00	0.00E+00	0.00E+00	-1.53E+03
PENRT	MJ	2.42E+02	9.43E-01	3.55E+00	1.56E+02	3.14E-01	8.89E-02	-1.58E+03
SM	kg	0.00E+00						
RSF	MJ	0.00E+00						
NRSF	MJ	0.00E+00						
FW	m³	4.29E-04	0.00E+00	6.00E-05	7.50E-02	0.00E+00	0.00E+00	0.00E+00

Waste production and output flows

Waste production

Indicator	Unit	A1-A3	A4	A5	B2	C2	C4	D
HWD	kg	2.04E-04	4.15E-07	2.36E-06	5.88E-05	1.38E-07	5.74E-08	-4.95E-05
NHWD	kg	7.64E-01	7.65E-02	2.71E-01	5.46E-01	2.55E-02	4.21E-01	-2.87E-02
RWD	kg	2.86E-04	6.38E-06	7.79E-06	4.95E-04	2.13E-06	5.54E-07	-1.89E-05

Output flows Indicator Unit A1-A3 **A4** A5 **B2 C2 C4** D CRU kg 0.00E+00 0.00E+00 0.00E+00 0.00E+00 0.00E+00 0.00E+00 0.00E+00 0.00E+00 MFR 0.00E+00 0.00E+00 0.00E+00 0.00E+00 0.00E+00 kg 0.00E+00 **MFER** kg 0.00E+00 0.00E+00 0.00E+00 0.00E+00 0.00E+00 0.00E+00 3.78E+00 EEE MJ 0.00E+00 0.00E+00 0.00E+00 0.00E+00 0.00E+00 0.00E+00 0.00E+00 MJ EET 0.00E+00 0.00E+00 0.00E+00 0.00E+00 0.00E+00 0.00E+00 4.94E+01





tiltatura corpot tiloc

tiltnturn carpet tiles

Additional environmental information



Our heritage


Originally established in the UK in 1917 as J&F Burrows in Ossett, UK, at our Victoria Mills site, which has been recycling for over 100 years. We began by recycling wool and cotton textile waste for resale to the textile industry, for use in the manufacturer of clothing.

With the advent of synthetic fibres, we quickly adapted to also recycle synthetic waste, eventually focusing solely on the recycling of nylon and polypropylene.

With the development of a new type of carpet, needlefelt (now called fibre bonded), we saw an opportunity to use this recycled material to produce our own finished products.

The Burmatex [®] brand was created in 1967. For over 50 years, the careful selection, reprocessing and recycling of industrial synthetic waste has enabled us to produce sustainable products.

Today Burmatex (a) manufacturers a much broader range of products, including designer loop and low level loop nylon carpet tiles. Still the fundamental principles of recycling and reuse remain at the core of our operation, and form the foundations of the eco_2° matters sustainability principle.





"Our single site operation in Ossett, UK, has been recycling for over 100 years"

To achieve optimal whole Life Costings, products must be correctly installed and maintained in accordance with manufacturers' instructions: https://www.burmatex.co.uk/technical/caring-for-your-carpet/

For our Recovery Take Back Service please contact Burmatex on 01924 262525 or www.burmatex.co.uk/contact-us/ for more information.







tiltnturn carpet tiles

References

General Program Instructions of the International EPD® System. Version 4.1.

PCR 2019:14, version 1.2 Construction products.

PCR 2019:14-c-PCR-004 Resilient, textile and laminate floor coverings (EN 16810) (2019-12-20)

EN 15804:2012+A2:2019/AC:2021 Sustainability of construction works - Environmental product declarations - Core rules for the product category of construction products.

ISO 14025:2006 Environmental labels and declarations — Type III environmental declarations - Principles and procedures.

ISO 21930:2017 Sustainability in buildings and civil engineering works — Core rules for environmental product declarations of construction products and services.

EN 16810:2017 Resilient, textile and laminate floor coverings - Environmental product declarations - Product category rules.